NOTES:

1. Gates groove profile number:

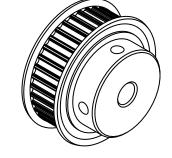
GA-01180-36-S-0

2. Mark Size:

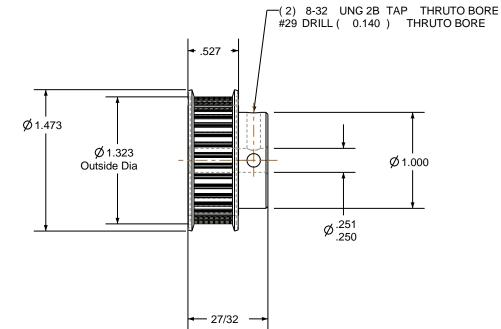
.100

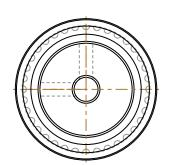
3. Install set screws:

8-32



SCALE 1.000





Pulley Data		Tolerances	
Number of Grooves:	36	Decimals .X ± .015"	
Belt Pitch:	3 mm	.XX ± .010" .XXX ± .005" Fractions ± 1/64"	
Tooth Type:	PGGT	Angles ± 1° TIR .003 Max	
Pitch Diameter:	1.353		
Outside Diameter:	1.323	This document is the property of Gates Corporation. It may not	
Surface Finish:	125 Micro	be reproduced in whole or in part or provided to third parties	
Flange Size:	36-3M-FA	without written authorization from Gates Corporation. All	
		rights are reserved including copyrights.	

		Rev	Revision	Date	Ву
Drafted By:	-			_	
01 1 1 0			Cataa Cama	1:	

Checked By:	-	
Approved By:	-	Jales
s drawing is a stock power t	transmission	

component. Details shown which do not affect drive function may be changed without any notification

Material: ALUMINUM

		7	
E	\leq		
-	70	Ü	/_ ·

Gates Corporation Denver, Colorado

Gates Part No: 3MR-36S-09

Gates Product No: 7843-6014

Finish: CLEAR ANODIZE Drawing Number: 36-3P09-6FA3