

Standard Construction Features

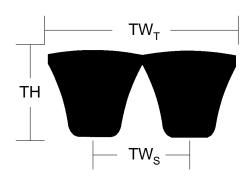
Belt Type: Banded PowerBand

Core Material: Oil & Heat Resistant (chloroprene)

Cord/Tensile: Aramid

BandPly 1: Oil & Heat Resistant Standard

BandPly 2: Oil & Heat Resistant Bareback (clutching)



Belt Section

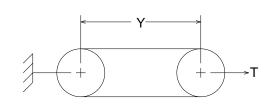
Cross Section	Effective Length (in)	TW _S (in)	TH (in)	TW _T (in)	Strands
3VP	47.50 + 0.30 - 0.30	13/32	5/16	3/4	2

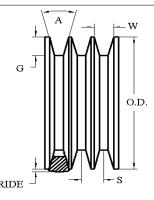
Measuring Information

* T (lb) is per belt/rib/strand

						` ' '				
Y (in)	T* (lb)	G min (in)	W (in)	Angle (°)	O.D. (in)	O.C. (in)	Max Ride (in)	S (in)		
17.750 + 0.150 - 0.150	100	0.34	0.35	38	3.820	12.000	0.20	0.406		

Reference RMA IP-22-1991 for the industry standard governing this belt.





The length shall be measured by placing the belts on two sheaves of equal diameters that have been grooved in accordance with standard specifications and rotated at least three complete turns with the specified tension so that each strand receives half the total tension. The length will be that length obtained by adding the Reference Circumference of one sheave at dimension 'W' to twice the center distance (dimension 'Y').



DesignView™

Version 1.0 -Belt Information Sheet

Created 22 Jun 2017 by Gates

Created for

Predator - 3VP

Gates Product Number

9180-2047

Customer Part Number

2/3VP475

Application Version: 1.1.24 Database Version: 1.1.00