WOODFORD

The Model S3 hydrant is designed for use anywhere potable water is required.

Unlike conventional hydrants which drain the water into the ground, the Model S3 employs a reservoir below frost line to contain the water. The hydrant is completely sealed to prevent surface and ground water from entering reservoir or service line. The valve, with it's unique venturi design, removes the stored water along with the water being used.

The Model S3 is equipped with a diverter spout, which allows the hydrant to be operated independently from the backflow preventer. When the hydrant is to be used with a hose, the diverter sleeve is pulled down during flow and water is automatically diverted to the backflow preventer hose connection. The diverter will work with or without a hose attached to the backflow preventer and will automatically release any time the hydrant is shut off.

An important feature of the S3 is easy maintenance. The entire working portion of the hydrant can be removed from the reservoir without any excavation.

SPECIFICATIONS: HOSE CONNECTION BACKFLOW PREVENTER (BFP)

- NIDEL® Model 37HF
- ASSE 1052
- Field Testable (see instruction sheet)
- Two Check Valves

OPTIONAL: ASSE 1057 listed - Consists of NIDEL® Model 34HF Single Check Vacuum Breaker Order example: S3-<u>Bury Depth</u>-SC

FEMALE INLET - 1" N.P.T.

MIN PRESSURE - 20 psi

MAX PRESSURE - 100 psi

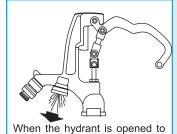
MAX TEMPERATURE - 120° F

For Patented and Patents Pending, Installation and Troubleshooting Instructions see woodfordmfg.com or call 1-800-621-6032

NOTICE

FOR WINTER USE: The hydrant must be operated at full flow, through the diverter, for a minimum of 30 seconds before and after each use to drain the hydrant and prevent freezing.

Backflow Protected Automatic Draining Freezeless Sanitary Yard Hydrant Model S3



an ON position, water will flow

through the diverter spout.

'Wr

By pulling down on the diverter sleeve during flow, water will be

diverted through the backflow

preventer (BFP), and allow use

AUTOMATIC RELEASE

When the hydrant is closed to an OFF position, the diverter will automatically release, allowing the hydrant to drain into the reservoir.

The hydrant will drain even if a

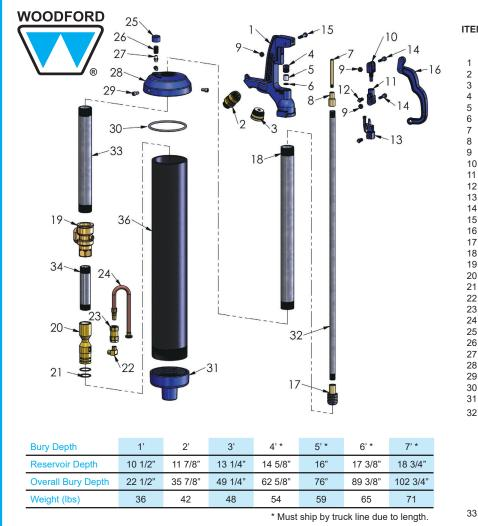
pressurized or non pressurized

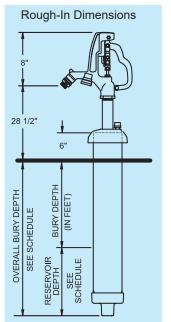
hose is attached.

with a hose.



When ordering, specify bury depth.





М	C	D	E	51	Δ	RI	ΓS	11	S	Г
1 7 1	\mathbf{U}	L		00					0	

MODEL S3 PARTS LIST							
ITEM	PART #	DESCRIPTION					
	15219	S3 Head Assembly					
1	10110	(Includes Items 1-16) Head					
2	10449 37HF-BR						
3	15220	Diverter Assembly					
4	10100	Packing Nut					
5	10101	Packing					
6	10102	Packing Support Washer					
7 8	10104	Brass Rod Stem					
8 9	10011 10206	Reducing Coupling Hex Nut					
10	10444	Upper Link					
11	15211	Lower Link (with set screw 10019					
12	10019	Set Screw					
13	15241	Cam and Clevis Assembly (blue)					
14 15	10020	Link Bolt					
16	10021 10443	Lever Bolt Lever					
17	10106	Plunger					
18	10285	Upper Pipe (21 5/16" Long)					
19	10017	Valve Body (1" NPT Inlet)					
20	15189	Venturi Assembly					
21	10321 10432	Valve Body O-Ring (2 Required)					
22 23	10432	Brass Elbow Check Valve					
24	15216	Siphon Tube Assembly					
25	10446	Vent Cap					
26	10445	3/8" Pipe Nipple					
27	15136	Snifter Valve					
28 29	15218	Casing Cover w/Warning Label					
29 30	10409 10410	Reservoir Clamp Screw Reservoir O-Ring					
31	10401	Inlet Casting					
32	OPERATI	-					
		(Bury Depth & Length)					
	10023	1' Bury (35 ½" Long)					
	10024	2' Bury (47 ½" Long)					
	10025 10026	3' Bury (59 ½" Long) 4' Bury (71 ½" Long)					
	10020	5' Bury (83 ½" Long)					
	10028	6' Bury (95 ½" Long)					
	10029	7' Bury (107 ½" Long)					
33	1 ¼" LOV	VER PIPE CASING					
	10270	(Bury Depth & Length) 1' Bury (13 ¾" Long)					
	10270	2' Bury (25 ¾" Long)					
	10272	3' Bury (37 ¾" Long)					
	10273	4' Bury (49 ¾" Long)					
	10274	5' Bury (61 ¾' Long)					
	10275 10276	6' Bury (73 ¾" Long) 7' Bury (85 ¾" Long)					
34		ISION PIPE					
01		(Bury Depth & Length)					
	10411	1' Bury (5 5/8" Long)					
	10412	2' Bury (7" Long)					
	10413	3' Bury (8 3/8" Long)					
	10414 10415	4' Bury (9 ¾" Long) 5' Bury (11 1/8" Long)					
	10416	6' Bury (12 ½' Long)					
	10417	7' Bury (13 7/8" Long)					
35	RESERVO	DIR PIPE					
		Depth & Length)					
	10421 10422	1' Bury (26" Long) 2' Bury (39 ¼" Long)					
	10422	2 Bury (39 ¼ Long) 3' Bury (52 ¾" Long)					
	10424	4' Bury (66" Long)					
	10425	5' Bury (79 ½" Long)					
	10426	6' Bury (92 ¾ " Long)					
	10427	7' Bury (106 ¼ " Long)					
	15201	Warning Label Kit					
RK-Y1	Repair Kit	(Includes Items 4-7 & 17)					

RK-Y1 Repair Kit (Includes Items 4-7 & 17) RK-SHL Repair Kit (Includes Items 9-15)

For more information contact... WOODFORD MANUFACTURING COMPANY

2121 Waynoka Road, Colorado Springs, Colorado 80915 • Phone: (800) 621-6032 • Fax: (800) 765-4115 To view our complete product line visit: www.woodfordmfg.com or email: sales@woodfordmfg.com A Division Of WCM Industries, Inc.

Rev. 04/16 Form No. S3.111