

## **DESCRIPTION**

SloanStone® 2-Station Wall-Mounted Counter Top Sink.

#### DETAILS


Material: SloanStoneWidth: 60" (1,524mm)Thickness: 1.5

## **FEATURES**

Double Station Lavatory System with Sloan Sensor Operated, Chrome Plated Hand Washing Faucets with the following features:

- Lavatory constructed of Non-porous SloanStone Solid Surface Material
- Integral overflow drainage system
- 11/4" pop-up or flat strainer drain (by others)
- Sloan Optima Sensor Operated Faucets for hands free operation
- Lavatory System is shipped pre-plumbed with Sloan Electronic Controls for easy installation

#### **COLORS**





# **COMPLIANCES & CERTIFICATIONS**







GC156

(ADA Compliant, cUPC Certified, BAA Compliant, IGC156)

#### RECOMMENDED SPECIFICATION

SloanStone Series Sink model no. ELC 4X000 Countertop Style Sink. Product to be molded using SloanStone solid surface. Sloan automated sensor faucet. Sloan sensor operated foam soap dispenser. Sink design to be ADA compliant and IAPMO certified. Supplied with angle brackets.

## **DOWNLOADS**

- ELB/ELC Installation Instructions
- ELB/ELC (Spanish) Installation Instructions
- ELC-40000/70000 Series Repair and Maintenance Guide
- Additional Downloads

# **NOTES**

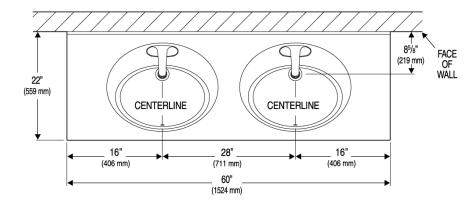
All information contained within this document subject to change without notice.

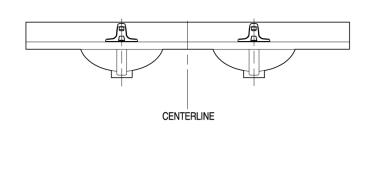
Looking for other variations of the ELC-42000 product? View the general spec sheet with all options.

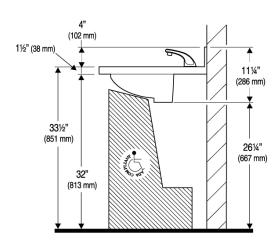
Find a compatible faucet for this sink. Find a matching soap dispenser for this sink.



# **ROUGH-IN**







Phone: 800.982.5839 • Fax: 800.447.8329 • sloan.com