

#### **CODE NUMBER**

3365342BT

#### **DESCRIPTION**

Plug Adapter Power Supply, Back-Check Tee, Polished Chrome Finish, 1.5 gpm, Shower Head Spray, Infrared Sensor, Smart Faucet, Optima® Hardwired-Powered Wall-Mounted Gooseneck Body Faucet.

#### **DETAILS**

 $\bullet~$  Flow Rate: 1.5 gpm (6 Lpm) (1.5GPM)

• Spray Type: Shower Head (SHR)

Sensor Type: Infrared (IR)Mounting Type: Single Hole

Power Supply: Plug Adapter (PLG)

• Temperature Mixer: Back-Check Tee (TEE)

Finish: Polished Chrome (CP)
Factory Default Timeout: 30s
Factory Default GPC: 0.75

#### **FEATURES**

Commercial Grade Faucet, ADA Compliant, Cast Brass Spout, Quick Connect Fittings, Integrated Water Shut-off, Wireless Settings Adjustment, On-demand or Metered activation, Hygienic Line Flush, Water Usage and Battery Strength Reporting, Self-adapting Sensor

### **ELECTRICAL SPECIFICATIONS**

• Battery Life: 3 years 8,000 cycles/month

o Optional power harvesting significantly extends service life

• Self-Adjustment Range: 0" (0mm)

• Sensor Range: 0" (0mm)

• Timeout Adjustment Settings: 30s

# **POWER SUPPLY OPTIONS**

• 6VDC Plug Adapter (included with PLG models)

• 6VDC Ganged Adapter Kit (up to 6 units)(sold separately)

• 24VAC Box Transformer (included with BOX models)

# **VIDEOS**

Optima Faucet App

Sloan Optima Below Deck Faucet

# **DOWNLOADS**

• Optima Smart Faucet Below Deck Installation Instructions

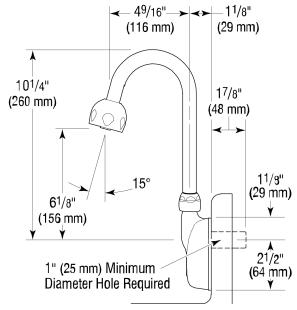
• Trim Plates Repair and Maintenance Guide

• Faucet Spray Heads Repair and Maintenance Guide


 ETF-500/500-S and EBF-550/550-S Below Deck Repair and Maintenance Guide

Additional Downloads





### **COMPLIANCES & CERTIFICATIONS**



(ADA Compliant, ASME A112.18.1 Compliant, CEC Compliant, cUPC Certified, cUPC Low Lead Compliant, Proposition 65, TAS, UL Certified, UPC Certified, UPC Low Lead Compliant, WaterSense Listed)

## RECOMMENDED SPECIFICATION

Faucet shall include cast brass body, quick-connect fittings, twist-off/shut-off solenoid assembly, removable battery cartridge, flexible power supply and allow adjustment of settings wirelessly via Apple or Android smartphones.



### **NOTES**

All information contained within this document subject to change without notice.

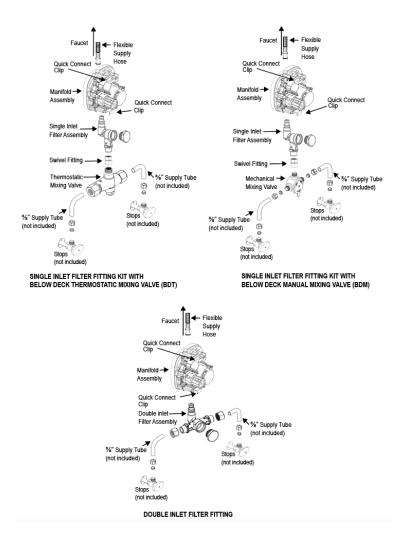
Looking for other variations of the ETF-500 product? View the general spec sheet with all options.

Find a matching soap dispenser for this faucet. Find a compatible sink for this faucet.

# **WARRANTY**

3 Year

### **ROUGH-IN**



Phone: 800.982.5839 • Fax: 800.447.8329 • sloan.com