

# SOLIS® Solar-Powered Flushometer with Carbon Offset 8186-0.25 CO

## ▶ Code Number

3370005T

# ▶ Description

Exposed, Solar Powered, Sensor Activated Sloan SOLIS® Model Urinal Flushometer, with Smart Sense Technology $^{TM}$ . Carbon Neutral Product.

# ► Flush Cycle

0.25 gpf (1.0 Lpf)

## Specifications

Quiet, Exposed, Diaphragm Type, Chrome Plated Urinal Flushometer for either left or right hand supply with the following features:

- Includes purchase of forestry carbon credits from the Arbor Day Foundation to offset embedded carbon.
- Handle Packing, Main Seat, Stop Seat and Vacuum Breaker Molded from PERMEX® Rubber Compound for Chloramine resistance
- Flex Tube Diaphragm designed for improved life and reduced maintenance
- PERMEX® Synthetic Rubber Diaphragm with Dual Filtered Fixed Bypass
- Initial Set-up Range Indicator Light (first 10 minutes)
- User friendly three (3) second Flush Delay
- "Low Battery" Flashing LED
- Sweat solder adapter with cover tube and cast wall flange with set screw
- Spud coupling and flange for 3/4" top spud
- Solar Powered. The sensor assembly is powered by a solar cell that will harvest power from artificial indoor light, either incandescent or fluorescent light, and use it as the energy source. The solar cell can provide approximately 100% power with 650 Illuminance (lux).
- Four (4) Size AA Battery Back-up Power Source
- Synthetic rubber seals for chloramine resistance
- Infrared Sensor with Multiple-focused, Lobular Sensing Fields for high and low target detection
- Latching Solenoid Operator
- Infrared Sensor Range Adjustment Screw
- Fixed Metering Bypass and No External Volume Adjustment to Ensure Water Conservation
- Engineered Metal Cover with replaceable Lens Window
- ADA Compliant Sloan Solis® Solar Powered Infrared Sensor for automatic "No Hands" operation
- Reduces water usage up to 80% over Standard Sensor Urinals.
- ADA Compliant Solis® Solar Powered Infrared Sensor for automatic "No Hands" operation
- 3/4" IPS screwdriver Bak-Chek® angle stop with vandal resistant stop cap
- Courtesy Flush® Override Button
- Flush accuracy controlled by CID® technology

Valve Body, Cover, Tailpiece and Control Stop shall be in conformance with ASTM Alloy Classification for Semi-Red Brass. Valve shall be in compliance with the applicable sections of ASSE 1037 and ANSI/ASME 112.19.2.



# ► Smart Sense Technology<sup>™</sup>

The Sloan SOLIS® Solar powered Flushometer is equipped with Smart Sense Technology™ which applies extended range and logic techniques to significantly reduce water usage in high use urinal applications.

# ► Automatic Operation

Sloan SOLIS® Solar powered Flushometers are activated via multilobular infrared sensor. Sloan's SOLIS® Solar powered Flushometer is a breakthrough in design and function that transforms light into power. The SOLIS® Series of Flushometers provide the ultimate in conservation and performance.

## Manual Operation

Sloan SOLIS® Solar powered Flushometers incorporate a intuitive button design for easy manual activation. Straightforward graphics alert user to proper activation. To further educate the user, two (2) instructional wall plates are included with each Sloan Solis® Flushometer.

# ► Functional & Hygienic

Touchless, sensor operation eliminates the need for user contact to help control the spread of infectious diseases. The SOLIS® solar-powered flushometers is provided with an override button to allow a Courtesy Flush® for individual user comfort.

# ► Compliance & Certifications















This space for Architect/Engineer Approval



# **SOLIS® Solar-Powered** Flushometer with Carbon Offset 8186-0.25 CO

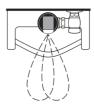
## ▶ Notes

The precise amount of embedded carbon for this product was calculated and third party verified through Sloan's Environmental Product Declaration which conforms to ISO 14025, 14040, 14044 and 21930

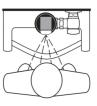
# ▶ OPERATION

the Sensor

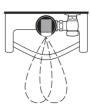
1. A continuous, invisible light beam is emitted from the SOLIS® Sensor.



2. As the user enters the beam's effective range (15" to 30") the beam is **▶ ELECTRICAL SPECIFICATIONS** reflected into the SOLIS® Scanner Window and ransformed into a low voltage electrical circuit. Once activated, the Output Circuit continues in a "hold" mode for as long as the user 8 Second Arming Delay remains within the effective range of



3. When the user steps away from the SOLIS® Sensor, the Sensor initiates an electrical signal that operates the Solenoid. This initiates the flushing cycle to flush the fixture. The Circuit then automatically resets and is ready for the next user.



# Control Circuit

Solid State

6 VDC Input

# Sensor Type

Active Infrared

# Sensor Range

Nominal 15"-30" (381 mm-762 mm), adjustable ± 8" (203 mm)

# Battery Back Up Type

(4) AA Alkaline

# **Battery Life**

6 Years @ 4,000 flushes/month

# Indicator Lights

Range Adjustment

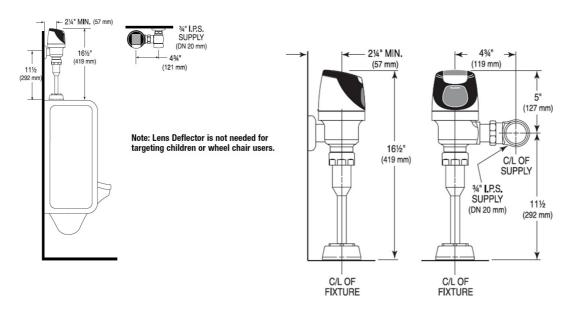
# Operating Pressure

15 - 100 psi (104 - 689 kPa)

# Sentinel Flush

Automatic flush once every 72 hours after the last flush. Product shipped from factory with feature turned off. Consult factory to activate.

# ► ROUGH-IN



Note: Lens Deflector is not needed for targeting children or wheel chair users.