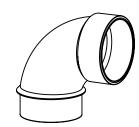
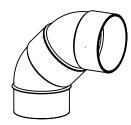
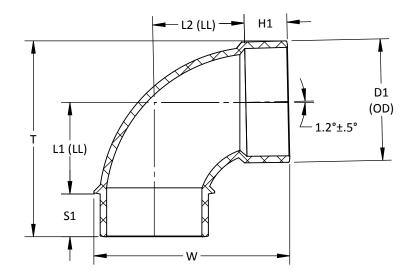
Issue Date: July 14, 2014



MOLDED



ASSEMBLED FROM **MOLDED COMPONENTS**



ASTM D2665, F1866, F2135, CSA B181.2 WHERE APPLICABLE

1/4 BEND (90) SxH LONG SWEEP **PVC SOLVENT WELD DWV**

PART NO.	SIZE IN INCHES	L1	L2	S1	H1	Т	w	D1
* D274	4	3 7/8	3 7/8	1 25/32	1 25/32	8 5/32	8 7/32	5 1/32
* D277	6	5 1/32	5 1/32	3 1/16	3 1/16	11 11/16	11 3/4	7 7/32
* D278	8	6 3/16	6 1/32	4 1/16	4 1/16	14 29/32	14 31/32	9 11/32
† D2710	10	11 7/16	11 7/16	5 1/16	5 1/16	22 1/4	22 3/8	11 17/32
† D2712	12	12 25/32	12 25/32	6 1/16	6 1/16	25 5/8	25 25/32	13 19/32

⁻⁻ DIMENSIONS AND APPEARANCE ARE APPROXIMATE AND SUBJECT TO CHANGE WITHOUT NOTICE DUE TO DESIGN OR PRODUCTION MODIFICATIONS

⁻⁻ MOLDED FITTING TOLERANCE = $\pm 1/8$ " OVERALL LENGTH -- FABRICATED FITTING TOLERANCE = ± 1 " LINEAR, ± 2 ° ANGULAR

^{*} MOLDED FITTING

[†] ASSEMBLED FROM MOLDED COMPONENTS ALL OTHER FITTINGS ARE FABRICATED