Central Brass

Brecksville, Ohio 44141 Phone: (216) 883-0220 Fax: (440) 526-5745 www.CentralBrass.com

MODEL NOS. 0123-A 0123-A-Q 80123-A KITCHEN TOPMOUNT

O-Ring Compression 1/4-Turn Compression

0123-A

0123-A-Q

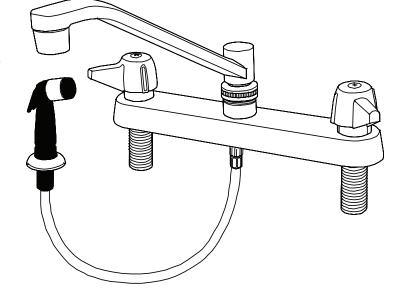
Ceramic Units 80123-A

The 8-inch center topmounted kitchen faucet has a cast brass body that is copper, nickel and chrome plated. The stems are all brass, with a double O-Ring seal and rubber seat washer (for compression stems) or ceramic sealing discs (for ceramic units). The canopy handles are zinc die cast with a chrome plated finish. The 8-inch swivel "D" spout is brass with a chrome plated finish and is fitted with a water saving aerator that limits the flow rate. The O-Rings and seals are rubber. The faucet has a spray rinse attatchment that is connected with a 48-inch long nylon hose with a chrome plated guide.

Flow Rate: 2.0 GPM @ 60 psi

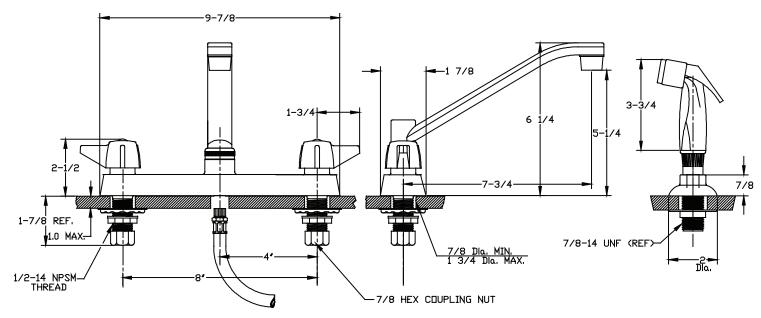
ADA Compliant and Meets ASME A112.18.1M

ANSI/NSF 61/Section 9 Certified





Installation Drawing



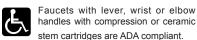
Central Brass

Brecksville, Ohio 44141

Phone: (216) 883-0220 Fax: (440) 526-5745

www.CentralBrass.com

Suffix Options & Accessories

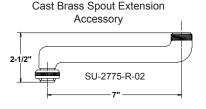


Handle variations available

MODEL NOS.

0123-A 0123-A-Q 80123-A KITCHEN TOPMOUNT





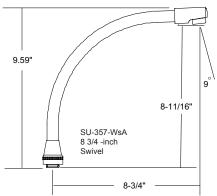


G-1748-88W

Spout variations available

A8 - Suffix

A07 - Suffix 8 3/4-inch Cast Brass Spout





Drinking water products tested and certified by NSF International to ANSI/NSF Standard 61, Section 9. Each product required to meet the standard proudly exhibits the NSF logo.

7 1/4-inch High-Rise Swivel Spout

8-1/8"

SU-357-hSA
7 1/4-inch

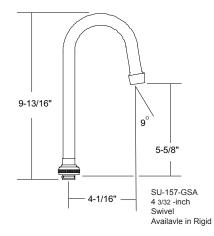
7-1/4"

GSA - Suffix

4 3/32 Swivel Gooseneck Spout

GRA - Suffix

4 3/32 Rigid Gooseneck Spout



KSA - Suffix

5 1/2 Swivel Gooseneck Spout

KRA - Suffix

5 1/2 Rigid Gooseneck Spout

