

Flexible Couplings

Transitions all types of DWV plastic, copper, steel, cast iron and clay pipe.

- · 300 series stainless steel clamps
- Flexibility Sleeve is manufactured of molded natural and synthetic rubber

Complies with:

- ASTM C1173-2002
- CSA B602-2005
- IAPMO 4933

PART NUMBER	DESCRIPTION
56125	1-1/4"
5615125	1-1/2" x 1-1/4"
5615	1-1/2"
56215	2" x 1-1/2"
5622	2"
56315	3" x 1-1/2"
5632	3" x 2"
5633	3"
56415	4" x 1-1/2"
5642	4" x 2"
5643	4" x 3"

PART NUMBER	DESCRIPTION
5644	4"
5653	5" x 3"
5654	5" x 4"
5655	5"
5663	6" x 3"
5664	6" x 4"
5665	6" x 5"
5666	6"
5684	8" x 4"
5686	8" x 6"
5688	8"





Clay to Cast Iron or Plastic

PART NUMBER	DESCRIPTION
56243	4" x 3"
56244	4"
56264	6" x 4"
56266	6"
	с

Multi Seal Gasket

- Multi-seal OD and ID rings
- Natural rubber complies with ASTM C-564



Flexible Fittings for DWV

Benlacemente for Eittinge Cut Out of Jointe

neplacem	ents for Fittings Cu		1113
Ells		PART NUMBER	SIZE
		5815	1-1/2"
		5822	2"
		5833	3"
1		5844	4"
Tees	And south Fail (Section 1)		
Tees		PART NUMBER	SIZE
Tees		NUMBER 5715	1-1/2"
Tees		NUMBER 5715 5722	1-1/2" 2"
Tees		NUMBER 5715	1-1/2" 2" 3"
Tees		NUMBER 5715 5722	1-1/2" 2"



Heavy Duty No-Hub Couplings

PASCO No-Hub couplings utilize the unique "High Efficiency" (HE) clamp specifically developed for no-hub installations. This HE clamp offers the most band load in the industry when 80 lbs. of installation torque is applied.

- · 304 Stainless Steel
- Comply with ASTM C-564 and ASTM C-1277
- Conform to CISPI 310
- IAPMO File 4060
- Additional clamps provide better sealing and load distribution
- 5/16" Hex head screws



PART NUMBER	SIZE	CASE QTY
PNHC-2HD	2"	75
PNHC-3HD	3"	48
PNHC-4HD	4"	48
PNHC-5HD	5"	15
PNHC-6HD	6"	15
PNHC-8HD	8"	15
PNHC-10HD	10"	12

PNHC-10

10"

No-Hub Couplings

PASCO No-Hub couplings utilize the unique "High Efficiency" (HE) clamp specifically developed for no-hub installations. This HE clamp offers the most band load in the industry when 60 lbs. of installation torque is applied.

- AISI 301 stainless steel band and shield.
- AISI 305 stainless steel screw
- Gaskets conform to ASTM C564
- · Complies with standards:
- IAMPO 35-98
- CSA B70-M91
- CSA B602-M90
- CISPI 310-95





Southern Code Type Brass Cleanout Plugs

- Countersunk plugs can be tapped with 5/16" threads upon request.
- · Countersunk plugs may be ordered "not tapped through" by adding -NT to the part number

	Raised Head		Countersunk Square			
	PART NUMBER	SIZE	PART NUMBER	SIZE	Countersun 1/4" x 20	
Contraction and the second second	1846	1-1/2"	1852	1-1/2"	PART	0175
5325	1847	2"	1853	2"	NUMBER	SIZE
	1848	2-1/2"	1854	2-1/2"	1852-T	1-1/2"
	1849	3"	1855	3"	1853-T	2"
	1850	3-1/2"	1856	3-1/2"	1854-T	2-1/2"
U.S.A.	1851	4"	1857	4"	1855-T	3"
312	1875	5"	1878	5"	1856-T	3-1/2"
	1876	6"	1879	6"	1857-T	4"
			·		·	

Cleanout Plugs

Brass Cleanout Plugs - UPC Type

- Countersunk plugs can be tapped with 5/16" threads upon request.
- · Countersunk plugs may be ordered "not tapped through" by adding -NT to the part number



naiscu	Head Counters		intersunk Slot	
PART NUMBER	SIZE	PART NUMBER	SIZE	
1858	1-1/2"	1864	1-1/2"	
1859	2"	1865	2"	
1860	2-1/2"	1866	2-1/2"	
1861	3"	1867	3"	
1862	3-1/2"	1868	3-1/2"	
1863	4"	1869	4"	
1890	5"	1891	5"	

Countersunk Tapped 1/4" x 20 Threads

PART NUMBER	SIZE	
1864-T	1-1/2"	
1865-T	2"	
1866-T	2-1/2"	
1867-T	3"	
1868-T	3-1/2"	
1869-T	4"	

ABS Cleanout Plugs - UPC Type



Raised Head			C
PART NUMBER	SIZE		Ν
1827	1-1/2"		
1828	2"		
1829	2-1/2"		
1832	3"		
1833	3-1/2"		
1834	4"		
1836	6"		

Countersunk Slot

PART IUMBER	SIZE	
1816	1-1/2"	
1820	2"	
1822	2-1/2"	
1823	3"	
1824	3-1/2"	
1825	4"	

Countersunk Tapped 1/4" x 20 Threads

PART NUMBER	SIZE	
1816-T	1-1/2"	
1820-T	2"	
1822-T	2-1/2"	
1823-T	3"	
1824-T	3-1/2"	
1825-T	4"	



Cleanout Plug Cover Plate

- Plugs tapped with 1/4" x 20 threads
- · Each Set Contains:
- 1-Brass cleanout plug
- 1-Stainless steel cover plate
- 1-1/4" x 20 x 4" bolt
- · Countersunk plugs may be ordered "not tapped through" by adding -NT to the part number



SC Square Countersunk

PLUG SIZE	PLATE SIZE
1-1/2"	3"
2"	4"
2-1/2"	4"
3"	5"
3-1/2"	6"
4"	8"
	SIZE 1-1/2" 2" 2-1/2" 3" 3-1/2"

UPC Slotted Countersunk

PART NUMBER	PLUG SIZE	PLATE SIZE
1785	1-1/2"	3"
1786	2"	4"
1787	2-1/2"	4"
1788	3"	5"
1789	3-1/2"	6"
1791	4"	8"

NUMBER	SIZE	SIZE
1785	1-1/2"	3"
1786	2"	4"
1787	2-1/2"	4"
1788	3"	5"
1789	3-1/2"	6"
1791	4"	8"

Stainless Steel Cleanout Cover Plates

- · Polished stainless steel
- · Countersunk hole will accept both 1/4" and 5/16" bolts
- 22 Gauge metal
- With screw for plastic clean out plugs add -S to part number



Cover Plate with 1/4" x 20 x 4" bolts

PART NUMBER	SIZE
1840	3"
1841	4"
1842	5"
1843	6"
1844	7"
1845	8"

Cover Plate ONLY

PART NUMBER	SIZE
1840-C	3"
1841-C	4"
1842-C	5"
1843-C	6"
1844-C	7"
1845-C	8"

Bolts ONLY	
PART NUMBER	SIZE
1629	1/4" x 20 x 2-1/2"
1649	1/4" x 20 x 4"
1659	5/16" x 18 x 4"

Domed Stainless Steel Cleanout Plate

- · These domes cover cleanouts that protrude from the wall
- · Unlike plastic covers these steel plates will not deteriorate with age
- · Countersunk hole will accept both 1/4" and 5/16" bolts
- 1-1/4" in depth
- · 22 gauge metal

Made in U.S.A.




PART NUMBER	DIA.	W/BOLT 1/4" x 20 x 2-1/2"
1796-SS	4"	Yes
1796-SSC	4"	No
1798-SS	6"	Yes
1798-SSC	6"	No



Drum Trap Plate

- 4-1/4" Diameter with gasket
- CP die cast
- · 20 Threads



Sani-Cap

- Chrome plated brass cleanout cap
- · Screws on to cover unsightly cleanout nipples
- Decorative chrome finish
- Choose nipple which fits closest to the finished wall, leave approximately 4 threads showing.
 Screw on Sani-Cap for the finishing touch



Eureka Cleanout Plug Wrench

- This unique tool fits either slotted or square countersunk cleanout plugs
- · Strong, malleable iron
- · Fits slotted or square



Cut Length Oakum Oiled or White

- Convenient, labor saving cut lengths
- Non-spitting
- · Contains no tar
- Made to pack well, caulks tight
- Treated with a special compound to expand when wet

Oil Treated

PART NUMBER	DESCRIPTION
2899	1 bag with 4 strands - 27"
2897	Small box w/ 24 strands of 27" lengths
2898	Large case with 10 boxes of #2897

White - No Oil

PART NUMBER	DESCRIPTION
28100	1 bag with 9 strands - 27"




2" Quick Connect Shower Drain	"Quick Test" Shower Drain
 Quick Clamping Gasket And Collar For Ceramic Tile Showers Cast Iron Clamping collar securely attaches drain to drain line Speeds installation Extra heavy (.050) strainer 	For Ceramic Tile Showers Threaded for test nipple Cast iron Extra heavy (.050) strainer
	PART NUMBERDRAIN CONNECTION80062" IPS80071-1/2" IPS
Protected with	8008 2" Caulk
TechCoat finish	8011 2" Caulk w/Gasket 8012 2" No Hub
PART NUMBERTOP FLANGEBOTTOM FLANGE79905-1/2"7"	PART NUMBER DESCRIPTION Protected with TechCoat Finish 8009 Quick Caulk Rubber Gasket Only

2" Quick Set Shower Drain



Shower & Floor Drain

- · Adjustable strainer
- · Cast Iron
- 4-3/16" Heavy chrome plated brass strainer with brass spud





Cast Iron Closet Flanges

All cast iron closet flanges are protected by PASCO'S exclusive TechCoat Finish

"Quick Set"

Push on either cast iron or plastic DWV. Stainless steel bolts and washers tighten neoprene gasket.




REGULAR STYLE	
PART NUMBER	SIZE & DEPTH
40320	3" x 2"
40420	4" x 2"
40430	4" x 3"
40440	4" x 4"


WEST COAST STYLE
Has Built In Test CapPART
NUMBERSIZE &
DEPTH2964" x 2"2974" x 3"2984" x 4"




2" Offset Caulk - No Hub



3/4" Offset Quick Set



4" Brass Closet Flanges




No-Hub Couplings • Drainage Drains • Cleanout Plugs • Cover Plates



QUICK SET SOUARE CAST IRON CLOSET FLANGE

The Problem:




In new construction, contractors everywhere find it easier to cut square holes rather then round holes for DWV pipe and closet flanges.

However, the holes in the subfloor must be cut larger then the pipe to allow the closet flange to be pushed onto the pipe.



In the majority of installations too much wood has been removed to properly secure a round closet flange.

The Solution:



PASCO's NEW Quick Set Square Closet Flange will solve the problem of properly supporting a closet flange mounted in a square hole. Keep in mind that the pipe doesn't support the flange, the sub-floor does. Simply push the QUICK SET CLOSET FLANGE flush on the DWV pipe and alternately tighten the flour stainless steel screws. Secure to subfloor with brass wood screws.






Closet Flange Spacer

Provides stability to closet flanges installed in oversized or irregular cut holes in the subfloor

Patent Pending

- Installs below the closet flange
- · Snugly fits PVC, ABS and, Cast Iron closet flanges
- · Cut away inner ring to fit the larger OD of a cast iron closet flange
- 10" square, 3/8" thick
- · Can be stacked for added height when floor is to be finished with ceramic tile
- · Supplied with four brass wood screws
- Corrosion proof polyethylene
- Two styles to fit any closet flange

The Problem:



The hole in the wooden subfloor is cut too large to properly secure a closet flange.

The Solution:



With the new PASCO Closet Flange Spacer you can fix this problem quickly, efficiently, and professionally.



Packed 20 per case

PART NUMBER	FITS CLOSET FLANGE STYLE
21016	Regular-ABS, PVC, Cast Iron
21017	Cast Iron with clamping ring



DESCRIPTION

2" x 2" No-Hub

3" x 3" No-Hub

4" x 4" No-Hub

Cast Iron Backwater Valve

- Brass Check Valve
- Neoprene gaskets
- Stainless steel bolts
- Protected with TechCoat Finish

Porcelain Floor Sink

- 6-1/2" Deep
- 2-1/2" Outlet length
- 12" X 12" White porcelain cast iron
- Aluminum dome strainer
- Order grates separately



PART NUMBER	DESCRIPTION
55112	2" No-Hub
55113	3" No-Hub
55114	4" No-Hub
55010	Full grate
55075	Three quarter grate
55050	Half grate
55100	Aluminum dome strainer

PART NUMBER

11002

11003

11004

Bell Traps





- Sump Pump Check Valves Made in U.S.A. · Flapper is nested in place to improve durability and longer life. · Gasket-less design used on valve body. Injection molded ABS valve body is extremely tough and durable. Internal valve chamber uses a hydrodynamic design to reduce water turbulence and reduce noise. Silencer check valves completely eliminate hammering noises associated with pump cycling. Vertical or Horizontal **Rubber Hose Coupling** · Valves come with all mounting hardware. Standard HOSE SIZE PART NO. LENGTH 29126 29150 7-3/4" 1-1/2" 29126 1-1/4" x 1-1/2" 9-1/4" **Full Flow** HOSE SIZE PART NO. LENGTH 29120 9-3/4" 29120 2" "Silencer" HOSE SIZE PART NO. LENGTH 29121 1-1/2" 12" 29122 2" 12-3/4" 29121 True Union Swing · True Union coupling for easy swing-out during service/inspection • Slip x Slip ends O-Ring seals · Ball valve/check valve combinations "Silencer" True Union PART NO. **HOSE SIZE** LENGTH 29133 1-1/2" 9-1/2" 29134 2" 10-1/2" Ģ "Silencer" Ball Valve / Check Combo PART NO. HOSE SIZE LENGTH 29137 1-1/2" 14-1/8" 29138 2" 16-1/2" TTO
 - **Compression Swing**



- · Fittings on both ends of valve for easy installation
- · Ball valve/check valve combinations available
- No gluing required
- · Heavy duty design

Compression		
PART NO.	PIPE SIZE	LENGTH
29139	2"	9-1/4"