## Central Brass

Brecksville, Ohio 44141 Phone: (216) 883-0220 Fax: (440) 526-5745 www.CentralBrass.com

## 0951 0961 0971 80971 THREE-VALVE BATH/SHOWER FITTING

11" Centers, I.P. Unions, Compression Stems, Replaceable Seats

0951 Series 0961 Series 0971 Series

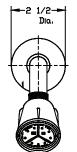
Bath Valve only Bath Valve with Spout Bath Valve with Spout & Shower

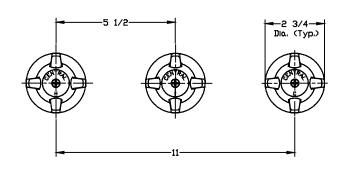
## 11" Centers, I.P. Unions, Ceramic Stems and Spout & Shower

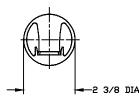
80971 Series

Bath Valve with Spout & Shower

ASME A112.18.1M Shower Flow Rate 2.5 gpm @ 80 psi







The three-valve bath and shower fitting is made with a cast brass body with replaceable seats (for compression stems only) designed for I.P. union connections. The stem units are all brass, with a reinforced rubber packing and rubber seat washer (for compression stems) or ceramic sealing discs (for ceramic units). The stem units can be easily replaced from the front of the fitting without removing the valve body. The handles and escutcheons are zinc die cast with a chrome plated finish. The shower arm is brass with a chrome plated finish, the escutcheon is stainless steel and the shower head is chrome plated plastic. The 1/2-inch spout is brass or Zamak (Z suffix) with a chrome plated finish.

