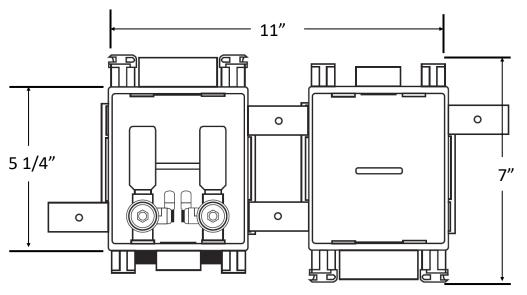
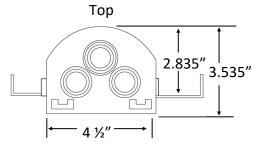
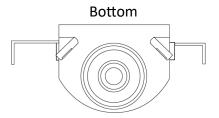
WATER×TITE

MultiBox™, Washing Machine Outlet Box & Aux. Drain Box System with Quarter Turn Arrester Valves







6 1/2"

Standard

Specification:

Furnish and install MultiBox Washing Machine Outlet Box and Auxiliary Drain Box System. Boxes may be inter-connected or installed separately. Valve box includes DWV drain to capture hose leaks, while the drain box contains 2" drain with integrated knock-out for DWV testing. Unit shall be Water-Tite product code checked below, as manufactured by IPS Corporation.

Box Material:

PVC

Valves:

Qtr. Turn Arrester Valves with Sweat, CPVC, PEX, Wirsbo or REHAU EVERLOC+™ connection as checked below. Valves comply with ASME A112.18.1/CSA B125.1-05. Arresters comply with ASSE 1010.

Available Accessories:

Water Softener Adapter Condensate Adapter

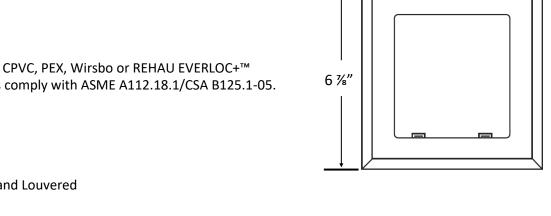
3 Universal Faceplates: Open, Solid and Louvered

Stabilizer Bar **Certifications:**



Valves





1	Product Code #	Model #	Product Description	Units/ Case
	82914	MB1200HA	Two Box WMOB System, Qtr-turn Arrester Valves, 1/2" Sweat Conx.	10
	82915	MB1201HA	Two Box WMOB System, Qtr-turn Arrester Valves, 1/2" CPVC Conx.	10
	82916	MB1202HA	Two Box WMOB System, Qtr-turn Arrester Valves, 1/2" PEX Conx.	10
	82917	MB1211HA	Two Box WMOB System, Qtr-turn Arrester Valves, 1/2" Wirsbo Conx.	10
	83174	MB1205HA	Two Box WMOB System, Qtr-turn Arrester Valves, REHAU EVERLOC+ ™ Conx.	10
Contractor Packs				
	82918	MB1200HACP	Two Box WMOB System, Qtr-turn Arrester Valves, 1/2" Sweat Conx.	10
	82919	MB1201HACP	Two Box WMOB System, Qtr-turn Arrester Valves, 1/2" CPVC Conx.	10
	82920	MB1202HACP	Two Box WMOB System, Qtr-turn Arrester Valves, 1/2" PEX Conx.	10
	82921	MB1211HACP	Two Box WMOB System, Qtr-turn Arrester Valves, 1/2" Wirsbo Conx.	10
	83175	MB1205HACP	Two Box WMOB System, Qtr-turn Arrester Valves, REHAU EVERLOC+ ™ Conx.	10

