For Non-Health Hazard Applications

Job Name	Contractor
	Approval
Job Location	
Engineer	Contractor's P.O. No.
Approval	Representative

LEAD FREE*

Watts No. SD-3

Backflow Preventer for Carbonated Beverage Machines

Sizes: 1/4", 3/8" (8, 10mm)

Series SD3 is a dual check with atmospheric port designed for the protection of the water supply from carbon dioxide gas and carbonated water. These substances can flow from post-mix beverage systems and are very acidic. If the acidic water comes in contact with copper tubing or copper pipe, it will cause the leaching of copper salts into the water supply. The dissolved copper if ingested can cause nausea, abdominal pain, and in some cases vomiting. The SD3 prevents the reverse flow of potentially contaminated water into the potable water supply due to back pressure backflow and is used for continuous or intermittent pressure conditions. The SD3 atmospheric vent provides a visual indication of failure in the event that the downstream check fails and system backpressure exceeds the supply pressure.

The Watts SD3 is recommended for use on Post-Mix Carbonated Beverage Equipment and dispensing equipment for tea and coffee.

Features

- Certified to ANSI/NSF Standard 18, Manual Food and Beverage Dispensing Equipment
- ASSE 1022 Approved Dual Check with Atmospheric Vent
- 316 stainless steel body for corrosion resistance
- All rubber compounds comply with FDA food additive regulations
- Streamlined body design minimizes pressure loss and cavitation
- A wide variety of custom end connections are available
- Endurance tested for more than 500,000 pumping cycle
- Atmospheric port provides visual indication of failure of the second check
- Wye pattern strainer model for water supply installations

*The wetted surface of this product contacted by consumable water contains less than 0.25% of lead by weight.



Available Models

1/4" (8mm) SD3-MN: Male NPT 3/8" (10mm) SD3-MN: Male NPT 1/4" (8mm) SD3-FN: Female NPT 3/8" (10mm) SD3-FN: Female NPT 1/4" (8mm) SD3-MF: SAE Male Flare 3/8" (10mm) SD3-MF: SAE Male Flare

3/8" (10mm) SD3-MF-LS: SAE Male Flare, less strainer

Note: The above connections are available as outlet connections only. Strainer inlet connection is always Female NPT.

Specifications

Backflow preventer body and adapters are of 316 stainless steel construction and all rubber components comply with FDA food additive regulations. All materials in contact with the potable water are in compliance with the requirements of the Safe Drinking Water Act, Public Law 93-523, National Interim Primary Drinking Water Regulations. Strainer manufactured from NSF approved acetal plastic.



Standards

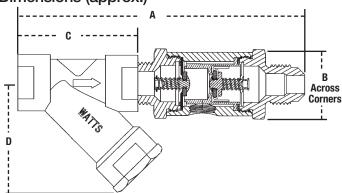
ASSE 1022

Installation: The valve can be installed horizontally or vertically (flow up or flow down). The valve should be installed so that the strainer and the valve are accessible for service and maintenance. In the event the second check valve becomes fouled, the vent port opens to atmosphere and water and CO2 Gas is discharged. Connect a vent discharge line to the vent outlet of the SD3 and vent to a safe place of disposal with adequate ventilation in order to prevent personal injury or damage. The valve should be installed such that water discharge from the vent will not cause damage to the surrounding equipment or property.

NOTICE

The device should not be installed inside a wall or in a concealed location. Copper tubing shall not be used on the downstream side of the backflow preventer used in carbonated systems. Copper tubbing can be used downstream for non carbonated systems such as coffee makers.

Dimensions (approx.)

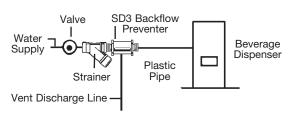


Pressure/Temperature

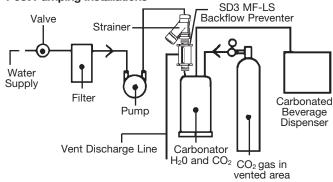
Max. Pressure: 150psi (10 bar) Max. Temperature: 130°F (54°C)

Typical Installations

Water Supply Installations



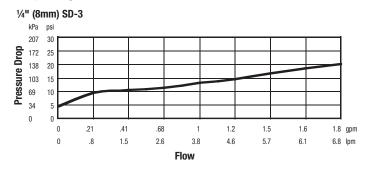
Post Pumping Installations



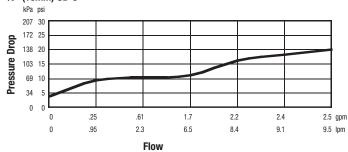
SIZE	(DN)	PART # ASSEMBLY	ORDER CODE		DIMENSIONS		
				A	В	С	D
in	mm			in. mm	in mm	in mm	in mm
1/4"	8	SD3-MN	0061652	4½ 114	11/16 27	17/8 48	111/16 43
1/4"	8	SD3-MF	0061653	4% 111	11/16 27	17/8 48	111/16 43
3/8"	10	SD3-MN	0061656	4½ 114	11/16 27	17/8 48	111/16 43
3/8"	10	SD3-MF	0061657	4½ 114	11/16 27	17/8 48	1111/16 43
1/4"	8	SD3-FN	0061666	4½ 114	11/16 27	17/8 48	111/16 43
3/8"	10	SD3-FN	0061667	4½ 114	11/16 27	17/8 48	111/16 43
†3/8"	10	SD3-MF-LS	0061671	25/8 67	11/16 27		

^{*}For use on post pumping installations only.

Capacity



%" (10mm) SD-3







ISO 9001-2008 CERTIFIED