

4700 W. 160th St. Cleveland, Ohio 44135 Ph: (800) 321-9532 Fax: (800) 321-9535 www.oatey.com

72000 Series PVC Adjustable General Purpose DrainCast Barrel With Square Grate In Square Top




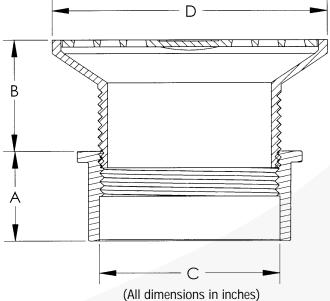
Job Reference

SUBMITTAL SPECIFICATION

Engineering Specification: Oatey adjustable general purpose floor drains are used for general service in restaurants, restrooms and other commercial applications where traffic is expected. Barrel assembly is completely adjustable to meet the finished floor height.







- Barrel diameter is 3-1/2 in. IPS thread.
- Primer tap knock-out is 1/2 in. FIP thread.

1	Socket Size (C)	Base Material	Barrel/ Grate Finish	Grate Size	Part Number
	3 or 4 in. Pipe Fit	PVC	Nickel	4 in.	72217
	3 or 4 in. Pipe Fit	PVC	Nickel	5 in.	72237
	3 or 4 in. Pipe Fit	PVC	Nickel	6 in.	72257
	3 or 4 in. Pipe Fit	PVC	Chrome	4 in.	72227
	3 or 4 in. Pipe Fit	PVC	Chrome	5 in.	72247
	3 or 4 in. Pipe Fit	PVC	Chrome	6 in.	72267
	4 in. Pipe Fit	PVC	Nickel	4 in.	72218
	4 in. Pipe Fit	PVC	Nickel	5 in.	72238
	4 in. Pipe Fit	PVC	Nickel	6 in.	72258
	4 in. Pipe Fit	PVC	Chrome	4 in.	72228
	4 in. Pipe Fit	PVC	Chrome	5 in.	72248
	4 in. Pipe Fit	PVC	Chrome	6 in.	72268
	4 in. Hub Fit	PVC	Nickel	4 in.	72219
	4 in. Hub Fit	PVC	Nickel	5 in.	72239
	4 in. Hub Fit	PVC	Nickel	6 in.	72259
	4 in. Hub Fit	PVC	Chrome	4 in.	72229
	4 in. Hub Fit	PVC	Chrome	5 in.	72249
	4 in. Hub Fit	PVC	Chrome	6 in.	72269

Primer tap knock-out option available on 3" or 4" Pipe Fit	and
$4\ensuremath{^{\prime\prime}}$ Pipe Fit bases. $4\ensuremath{^{\prime\prime}}$ Hub Fit base does not include primer	tap.

	Dimensional Data				
	A B		С	D	
3 in.	4.75 in.	1.00 – 3.75 in.	3 in. Hub, 4 in. Pipe	4.00, 5.00 or 6.00 in.	
4 in.	5.00 in.	1.00 – 3.75 in.	4 in. Pipe	4.00, 5.00 or 6.00 in.	
4 in.	2.00 in.	1.00 – 3.75 in.	4 in. Hub	4.00, 5.00 or 6.00 in.	

Grate Properties						
Size	Finish	Open Area	Load*			
4 in.	Nickel	5.94 in. ²	Medium			
4 in.	Chrome	5.94 in. ²	Medium			
5 in.	Nickel	10.26 in. ²	Light			
5 in.	Chrome	10.26 in. ²	Light			
6 in.	Nickel	13.49 in. ²	Light			
6 in.	Chrome	13.49 in. ²	Light			

^{*}Load is defined by ASME A112.21.1M.
Light Duty – Safe live load under 2000 lbs.
Medium Duty – Safe live load between 2000 lbs. and 4999 lbs.

Data is subject to manufacturing tolerances.

All PVC Base Dimensions and Materials meet ASTM D2665.



4700 W. 160th St. Cleveland, Ohio 44135 Ph: (800) 321-9532 Fax: (800) 321-9535 www.oatey.com

82000 Series ABS Adjustable General Purpose DrainCast Barrel With Square Grate In Square Top




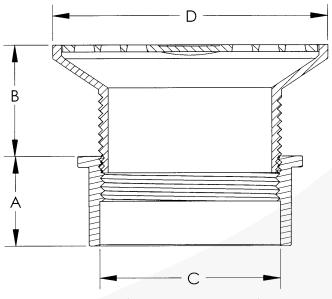
SUBMITTAL SPECIFICATION

Engineering Specification: Oatey adjustable general purpose floor drains are used for general service in restaurants, restrooms and other commercial applications where traffic is expected. Barrel assembly is completely adjustable to meet the finished floor height.

Job Reference







- (All dimensions in inches)
 Barrel diameter is 3-1/2 in. IPS thread.
- Primer tap knock-out is 1/2 in. FIP thread.

1	Socket Size (C)	Base Material	Barrel/ Grate Finish	Grate Size	Part Number
	3 or 4 in. Pipe Fit	ABS	Nickel	4 in.	82217
	3 or 4 in. Pipe Fit	ABS	Nickel	5 in.	82237
	3 or 4 in. Pipe Fit	ABS	Nickel	6 in.	82257
	3 or 4 in. Pipe Fit	ABS	Chrome	4 in.	82227
	3 or 4 in. Pipe Fit	ABS	Chrome	5 in.	82247
	3 or 4 in. Pipe Fit	ABS	Chrome	6 in.	82267
	4 in. Pipe Fit	ABS	Nickel	4 in.	82218
	4 in. Pipe Fit	ABS	Nickel	5 in.	82238
	4 in. Pipe Fit	ABS	Nickel	6 in.	82258
	4 in. Pipe Fit	ABS	Chrome	4 in.	82228
	4 in. Pipe Fit	ABS	Chrome	5 in.	82248
	4 in. Pipe Fit	ABS	Chrome	6 in.	82268
	4 in. Hub Fit	ABS	Nickel	4 in.	82219
	4 in. Hub Fit	ABS	Nickel	5 in.	82239
	4 in. Hub Fit	ABS	Nickel	6 in.	82259
	4 in. Hub Fit	ABS	Chrome	4 in.	82229
	4 in. Hub Fit	ABS	Chrome	5 in.	82249
	4 in. Hub Fit	ABS	Chrome	6 in.	82269

		7.50	011101110	0	02207
Prime	er tap knock-out o	ption avai	lable on 3"	or 4" Pipe	Fit and
4" Pi	oe Fit bases. 4" Hi	ub Fit base	e does not i	include pri	mer tap.

	Dimensional Data				
	A B C		D		
3 in.	4.75 in.	1.00 – 3.75 in.	3 in. Hub, 4 in. Pipe	4.00, 5.00 or 6.00 in.	
4 in.	5.00 in.	1.00 – 3.75 in.	4 in. Pipe	4.00, 5.00 or 6.00 in.	
4 in.	2.00 in.	1.00 – 3.75 in.	4 in. Hub	4.00, 5.00 or 6.00 in.	

Grate Properties					
Size	Finish	Open Area	Load*		
4 in.	Nickel	5.94 in. ²	Medium		
4 in.	Chrome	5.94 in. ²	Medium		
5 in.	Nickel	10.26 in. ²	Light		
5 in.	Chrome	10.26 in. ²	Light		
6 in.	Nickel	13.49 in. ²	Light		
6 in.	Chrome	13.49 in. ²	Light		

^{*}Load is defined by ASME A112.21.1M. Light Duty – Safe live load under 2000 lbs. Medium Duty – Safe live load between 2000 lbs. and 4999 lbs.

All ABS Base Dimensions and Materials meet ASTM D2661.

Data is subject to manufacturing tolerances.