

4700 W. 160th St. Cleveland, Ohio 44135 Ph: (800) 321-9532 Fax: (800) 321-9535 www.oatey.com

## 72000 Series PVC Adjustable General Purpose Drain PVC Barrel With 6" Round Grate With Square Ring

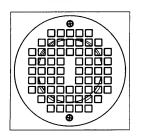


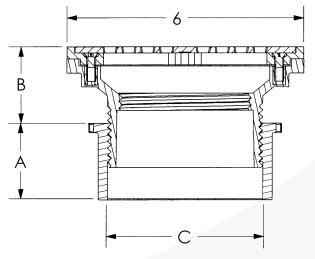
Job Reference

## SUBMITTAL SPECIFICATION

**Engineering Specification:** Oatey adjustable general purpose floor drains are used for general service in restaurants, restrooms and other commercial applications where traffic is expected. Barrel assembly is completely adjustable to meet the finished floor height.







(All dimensions in inches)

- Barrel diameter is 3-1/2 in. IPS thread.
- Primer tap knock-out is 1/2 in. FIP thread.

1	Socket Size (C)	Base Material	Grate Finish	Part Number
	3 or 4 in. Pipe Fit	PVC	Brass	72147
	3 or 4 in. Pipe Fit	PVC	Nickel	72177
	3 or 4 in. Pipe Fit	PVC	Chrome	72207
	4 in. Pipe Fit	PVC	Brass	72148
	4 in. Pipe Fit	PVC	Nickel	72178
	4 in. Pipe Fit	PVC	Chrome	72208
	4 in. Hub Fit	PVC	Brass	72149
	4 in. Hub Fit	PVC	Nickel	72179
	4 in. Hub Fit	PVC	Chrome	72209

Primer tap knock-out option available on 3" or 4" Pipe Fit and 4" Pipe Fit bases. 4" Hub Fit base does not include primer tap.

	Dimensional Data		
	Α	В	С
3 in.	4.75 in.	1.25 – 2.75 in.	3 in. Hub, 4 in. Pipe
4 in.	5.00 in.	1.25 – 2.75 in.	4 in. Pipe
4 in.	2.00 in.	1.25 – 2.75 in.	4 in. Hub

Grate Properties				
Finish	Open Area	Load*		
Brass	7.00 in. <sup>2</sup>	Medium		
Nickel	7.00 in. <sup>2</sup>	Medium		
Chrome	7.00 in. <sup>2</sup>	Medium		

<sup>\*</sup>Load is defined by ASME A112.21.1M. Light Duty – Safe live load under 2000 lbs. Medium Duty – Safe live load between 2000 lbs. and 4999 lbs.



4700 W. 160th St. Cleveland, Ohio 44135 Ph: (800) 321-9532 Fax: (800) 321-9535 www.oatey.com

## 82000 Series ABS Adjustable General Purpose Drain PVC Barrel With 6" Round Grate With Square Ring

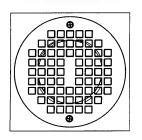


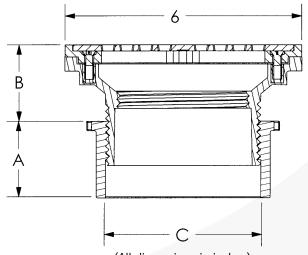
SUBMITTAL SPECIFICATION

**Engineering Specification:** Oatey adjustable general purpose floor drains are used for general service in restaurants, restrooms and other commercial applications where traffic is expected. Barrel assembly is completely adjustable to meet the finished floor height.

Job Reference







- (All dimensions in inches)
   Barrel diameter is 3-1/2 in. IPS thread.
- Primer tap knock-out is 1/2 in. FIP thread.

1	Socket Size (C)	Base Material	Grate Finish	Part Number
	3 or 4 in. Pipe Fit	ABS	Brass	82147
	3 or 4 in. Pipe Fit	ABS	Nickel	82177
	3 or 4 in. Pipe Fit	ABS	Chrome	82207
	4 in. Pipe Fit	ABS	Brass	82148
	4 in. Pipe Fit	ABS	Nickel	82178
	4 in. Pipe Fit	ABS	Chrome	82208
	4 in. Hub Fit	ABS	Brass	82149
	4 in. Hub Fit	ABS	Nickel	82179
	4 in. Hub Fit	ABS	Chrome	82209

Primer tap knock-out option available on 3" or 4" Pipe Fit and 4" Pipe Fit bases. 4" Hub Fit base does not include primer tap.

	Dimensional Data		
	Α	В	С
3 in.	4.75 in.	1.25 – 2.75 in.	3 in. Hub, 4 in. Pipe
4 in.	5.00 in.	1.25 – 2.75 in.	4 in. Pipe
4 in.	2.00 in.	1.25 – 2.75 in.	4 in. Hub

Grate Properties				
Finish	Open Area	Load*		
Brass	7.00 in. <sup>2</sup>	Medium		
Nickel	7.00 in. <sup>2</sup>	Medium		
Chrome	7.00 in. <sup>2</sup>	Medium		

<sup>\*</sup>Load is defined by ASME A112.21.1M.
Light Duty – Safe live load under 2000 lbs.
Medium Duty – Safe live load between 2000 lbs. and 4999 lbs.