For Light Commercial and Residential Applications

lob Name	Contractor
lob Location	Approval
Engineer	Contractor's P.O. No.
Approval	Representative

LEAD FREE*

Series LF7 Dual Check Valves

LF7 Sizes: 1/2" - 11/4" (15 - 32mm)

LF7C Sizes: %" (10mm)

Series LF7 Dual Check Valves are designed for non-health hazard residential water system containment and continuous pressure applications, such as the drinking water supply service entrance or individual outlets. Series LF7 uses two compact replaceable check modules and is installed immediately downstream of the residential water meter. The LF7 features Lead Free* construction to comply with Lead Free* installation requirements.

Features

- · Can be installed vertically or horizontally
- Available with combination of inlet/outlet sizes, types or thread and end connection including retrofit compression fittings and hose connections
- Can be installed in many piping configurations and with a wide range of meter horns, copper setters and meter boxes

Specifications

The dual check backflow preventer shall meet the domestic requirements of ANSI/ASSE Standard 1024, and bear the seal of approval. It shall be bronze-bodied and include not less than one union, with the union nut drilled to accept a tamper-proofing lock wire. A brass identification tag indicating direction of flow shall be securely attached to the valve body by corrosion-resistant mechanical fasteners. The Lead Free* Dual Check Valve shall comply with state codes and standards, where applicable, requiring reduced lead content. The dual check shall be Watts Series LF7. (Please select the model best suited to your application.)

Pressure - Temperature

Temperature Range: 33°F – 180°F (0.5°C-82°C) continuous Maximum Working Pressure: 150psi (10.3 bar)

Approvals

1024 B64.6





*The wetted surface of this product contacted by consumable water contains less than one quarter of one percent (0.25%) of lead by weight.



Series 7: Inlet/Outlet Connections – Types available, ordering code, sizes available.

CONNECTION Type	CONNECTION CODE	SIZES AVAILABLE		
		in.	mm	
National Pipe Thread Female	2	½, ¾, 1	15, 20, 25	
National Pipe Thread Male	3	1/2,3/4,1,11/4	15, 20, 25, 32	
Meter Thread Male*	5	3/4, 1 , 11/4	20, 25, 32	
Female Meter Thread (Swivel)	10	³ / ₄ , 1, 1 ¹ / ₄	20, 25, 32	

* When ordering Series LF7 Valves with Meter Thread Connections, be sure to order connection size one size larger than meter thread. Examples:

Meter Size	Order
½" (15mm) and %" (16mm)	3/4" (20mm)
%" (16mm) and ¾" (20mm)	1" (25mm)
1" (25mm)	11/4" (32mm)



Materials

• Body: LF7 Lead Free* bronze

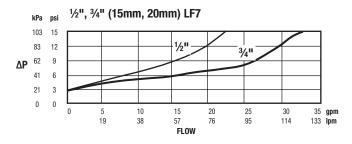
LF7C chrome-nickel plated Lead Free* brass

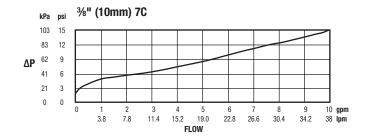
• Check Modules: Durable plastic

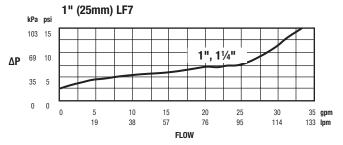
Discs: SiliconeSeals: Buna-N

• Springs: Stainless steel

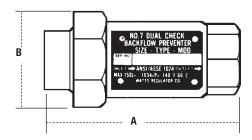
Capacity







Dimensions - Weight



MODEL	SIZE	(DN)	DIMENSIONS			WEIGHT		
			A		В			
	in.	mm	in.	mm	in.	mm	lbs.	kgs.
LF7C	3/8	10	27/8	73	11/4	32	.13	0.29
LF7U2-2	1/2	15	43//8	111	23//8	60	1.75	8.0
LF7U2-2	3/4	20	43//8	111	23//8	60	1.75	0.8
LF7U2-2	1	25	43/8	111	23/8	60	1.75	8.0



